Limited Duration Income Fund

EVV Symbol **\$10.37 ▼**\$-0.03 NAV as of Apr 25, 2024 **\$9.36 ▼**\$-0.08 MKT as of Apr 25, 2024

-9.74%

Premium/Discount

as of Apr 25, 2024



Fact Sheet Dec 31, 2023



Overview

Historical Returns (%)



Past performance is no guarantee of future results. Investment return and principal value will fluctuate so that shares, when sold, may be worth more or less than their original cost. Performance is for the stated time period only; due to market volatility, the Fund's current performance may be lower or higher than quoted. The Fund's performance at market price will differ from its results at NAV. Returns are historical and are calculated by determining the percentage change in net asset value or market price (as applicable) with all distributions reinvested and includes management fees and other expenses. Until the reinvestment of Fund distributions is completed, returns are calculated using the lower of the net asset value or market price of the shares on the distribution ex date. Once the reinvestment is complete, returns are calculated using the average reinvestment price. Performance less than or equal to one year is cumulative. Fund performance during certain periods reflects the strong loan market performance and the Fund's use of leverage during those periods. This performance is not typical and may not be repeated.

Distribution Rates¹

as of Apr 25, 2024

Distribution Rate at NAV	9.22%
Distribution Rate at Market Price	10.13%



05/30/2003
High current income
\$1.2B
27828H105

as of Annual Report dated 03/31/2023	
Management Fees	1.15
Other Expenses	0.14
Total Expenses (ex Interest and Fee Expense)	1.29
Interest and Fee Expense	1.43
Total Expenses	2.72

Portfolio Management

Catherine McDermott	Managed Fund since 2008
Andrew Szczurowski, CFA	Managed Fund since 2011
Kelley Gerrity	Managed Fund since 2019
Tara O'Brien	Managed Fund since 2023
Bo Hunt	Managed Fund since 2024

The information contained herein is provided for informational purposes only and does not constitute a solicitation of an offer to buy or sell Fund shares. Common shares of the Fund are only available for purchase and sale at current market price on a stock exchange. There is no assurance that the Fund will achieve its investment objective. The Fund is subject to numerous risks, including investment risks. Shares of closed-end funds often trade at a discount from their net asset value. The Fund is not a complete investment program and you may lose money investing in the Fund. An investment in the Fund may not be appropriate for all investors. Investors should review and consider carefully the Fund's investment objective, risks, charges and expenses.

The premium/discount is calculated as [(market price/NAV)-1].

Links to Morningstar Fact Sheet and CEF Connect: By clicking on the link from this page to the Morningstar fact sheet or CEF Connect, you will leave the Eaton Vance website. Eaton Vance is not responsible for the content of any such third-party website. See "Terms and Conditions" below.

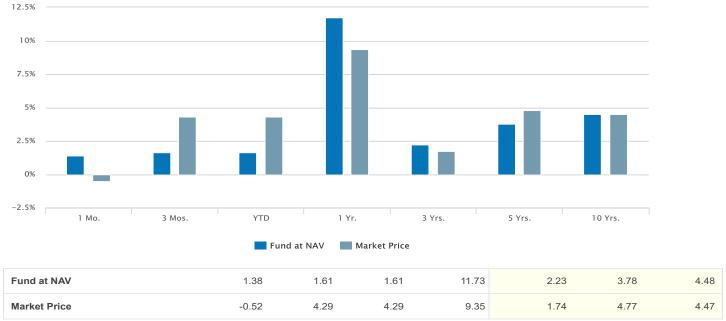
- 1. Distribution Rate at NAV and Market Price is calculated by dividing the last distribution paid per share (annualized) by NAV or market price, respectively. A Fund's distributions in any period may be more or less than the net return earned by the Fund on its investments, and therefore should not be used as a measure of performance or confused with "yield" or "income."
- 2. Interest and fee expense relates to notes payable, a portion of which was incurred to partially redeem the Fund's Auction Preferred Shares, and reverse repurchase agreements.

Performance

Historical Returns (%)

as of Mar 31, 2024

03/31/2024



Warket Price	-0.52	4.29	4.29	9.35	1.74	4.77	4.47
Past performance is no guarantee of future	results. Investment	return and princ	cipal value will flu	ctuate so that sha	res, when sold, m	nay be worth mor	re or less
than their original cost. Performance is for t	he stated time period	d only; due to m	narket volatility, th	ne Fund's current p	erformance may	be lower or high	er than
quoted. The Fund's performance at market	price will differ from	its results at NA	AV. Returns are h	istorical and are c	alculated by dete	rmining the perce	entage
change in net asset value or market price (a	as applicable) with a	Il distributions re	einvested and ind	cludes manageme	nt fees and other	expenses. Until a	the
reinvestment of Fund distributions is comple	eted, returns are cald	culated using th	e lower of the ne	t asset value or m	arket price of the	shares on the di	stribution ex
date. Once the reinvestment is complete, re	eturns are calculated	using the avera	age reinvestment	t price. Performan	ce less than or eq	jual to one year is	s

cumulative. Fund performance during certain periods reflects the strong loan market performance and the Fund's use of leverage during those periods. This

Calendar Year Returns (%)

performance is not typical and may not be repeated.

	2014	2015	2016	2017	2018	2019	2020	2021	2022	2023
Fund at NAV	3.77	-0.62	14.53	6.73	-1.04	12.08	5.00	5.38	-11.39	14.04
Market Price	0.06	-1.20	17.35	6.76	-6.08	18.82	4.87	14.60	-19.74	13.31

Fund Facts

Performance Inception 05/30/2003

Distribution Rates¹

as of Apr 25, 2024

Distribution Rate at NAV	9.22%
Distribution Rate at Market Price	10.13%

Distribution History^{3,4}

Ex-Date	Distribution	Reinvest Price
Apr 10, 2024	\$0.07970	
Mar 08, 2024	\$0.07920	
Feb 12, 2024	\$0.08010	
Jan 11, 2024	\$0.08030	

Ex-Date	Distribution	Reinvest Price
Dec 08, 2023	\$0.07790	
Nov 10, 2023	\$0.07490	
Oct 11, 2023	\$0.07660	
Sep 08, 2023	\$0.07830	
Aug 10, 2023	\$0.07850	
Jul 12, 2023	\$0.07800	
View All		

No records in this table indicates that there has not been a distribution greater than .0001 within the past 3 years.

Tax Character of Distributions

Ordinary Dividends

	Non-Qualified	Qualified	Total	Capital Gain Distributions	Nondividend Distributions	Total Distributions
Distributions	s (\$)					
2023	\$0.54	\$0.00	\$0.54	\$0.00	\$0.46	\$1.00
2022	\$0.68	\$0.00	\$0.68	\$0.00	\$0.52	\$1.20
2021	\$0.76	\$0.03	\$0.79	\$0.00	\$0.41	\$1.20
2020	\$1.02	\$0.00	\$1.02	\$0.00	\$0.18	\$1.20
2019	\$0.85	\$0.00	\$0.85	\$0.00	\$0.00	\$0.85
2018	\$0.78	\$0.00	\$0.78	\$0.00	\$0.15	\$0.93
2017	\$0.85	\$0.01	\$0.87	\$0.00	\$0.12	\$0.99
2016	\$1.03	\$0.02	\$1.05	\$0.00	\$0.11	\$1.16
2015	\$1.18	\$0.02	\$1.20	\$0.00	\$0.02	\$1.22
2014	\$1.16	\$0.02	\$1.18	\$0.00	\$0.04	\$1.22
2013	\$1.18	\$0.01	\$1.19	\$0.00	\$0.03	\$1.22
2012	\$1.21	\$0.00	\$1.21	\$0.00	\$0.04	\$1.25
2011	\$1.12	\$0.00	\$1.12	\$0.00	\$0.05	\$1.17
2010	\$1.39	\$0.00	\$1.39	\$0.00	\$0.00	\$1.39
2009	\$1.41	\$0.00	\$1.41	\$0.00	\$0.02	\$1.43
2008	\$1.31	\$0.00	\$1.31	\$0.00	\$0.00	\$1.31
2007	\$1.51	\$0.00	\$1.51	\$0.00	\$0.00	\$1.51
2006	\$1.51	\$0.00	\$1.51	\$0.00	\$0.00	\$1.51
2005	\$1.53	\$0.00	\$1.53	\$0.00	\$0.00	\$1.53
Distributions	s (%)					
2023	53.53%	0.00%	53.53%	0.00%	46.47%	100.00%
2022	56.71%	0.06%	56.76%	0.00%	43.24%	100.00%
2021	63.22%	2.57%	65.79%	0.00%	34.21%	100.00%
2020	85.03%	0.00%	85.03%	0.00%	14.97%	100.00%
2019	100.00%	0.00%	100.00%	0.00%	0.00%	100.00%

Ordinary Dividends

	Non-Qualified	Qualified	Total	Capital Gain Distributions	Nondividend Distributions	Total Distributions
2018	84.47%	0.00%	84.47%	0.00%	15.53%	100.00%
2017	86.55%	1.30%	87.85%	0.00%	12.15%	100.00%
2016	89.04%	1.65%	90.69%	0.00%	9.31%	100.00%
2015	96.98%	1.10%	98.08%	0.00%	1.92%	100.00%
2014	95.25%	1.31%	96.56%	0.00%	3.44%	100.00%
2013	96.95%	0.37%	97.32%	0.00%	2.68%	100.00%
2012	96.55%	0.00%	96.55%	0.00%	3.45%	100.00%
2011	95.30%	0.00%	95.30%	0.00%	4.70%	100.00%
2010	100.00%	0.00%	100.00%	0.00%	0.00%	100.00%
2009	98.38%	0.00%	98.38%	0.00%	1.62%	100.00%
2008	100.00%	0.00%	100.00%	0.00%	0.00%	100.00%
2007	100.00%	0.00%	100.00%	0.00%	0.00%	100.00%
2006	100.00%	0.00%	100.00%	0.00%	0.00%	100.00%
2005	100.00%	0.00%	100.00%	0.00%	0.00%	100.00%

The information contained herein is provided for informational purposes only and does not constitute a solicitation of an offer to buy or sell Fund shares. Common shares of the Fund are only available for purchase and sale at current market price on a stock exchange. There is no assurance that the Fund will achieve its investment objective. The Fund is subject to numerous risks, including investment risks. Shares of closed-end funds often trade at a discount from their net asset value. The Fund is not a complete investment program and you may lose money investing in the Fund. An investment in the Fund may not be appropriate for all investors. Investors should review and consider carefully the Fund's investment objective, risks, charges and expenses.

The premium/discount is calculated as [(market price/NAV)-1].

Links to Morningstar Fact Sheet and CEF Connect: By clicking on the link from this page to the Morningstar fact sheet or CEF Connect, you will leave the Eaton Vance website. Eaton Vance is not responsible for the content of any such third-party website. See "Terms and Conditions" below.

- 1. Distribution Rate at NAV and Market Price is calculated by dividing the last distribution paid per share (annualized) by NAV or market price, respectively. A Fund's distributions in any period may be more or less than the net return earned by the Fund on its investments, and therefore should not be used as a measure of performance or confused with "yield" or "income."
- 3. See "Tax Character of Distributions". For information about any distributions in the current year estimated to include non-dividend distributions or capital gains, please refer to <u>Eaton Vance Closed-End Fund Distribution Notices (19a).</u>
- 4. A nondividend or return of capital distribution may include, for example, a return of some or all of the money that an investor invested in Fund shares, which can cause the Fund's NAV to erode.

Portfolio

Fund Holdings^{5,6}

as of Feb 29, 2024

Holding	Coupon Rate	Maturity Date	% of Net Assets
Ginnie Mae	5.50%	03/01/2052	3.55%
Freddie Mac Pool - SD8239	5.00%	08/01/2052	3.30%
Ginnie Mae	6.00%	03/01/2052	3.11%
Government National Mortgage Association	6.50%	11/20/2053	2.55%

Holding	Coupon Rate	Maturity Date	% of Net Assets
Fannie Mae or Freddie Mac	6.00%	03/01/2052	2.29%
MSILF GOVERNMENT PORTFOLIO	5.21%	12/31/2030	2.01%
BlackRock Corporate High Yield Fund Inc	0.00%		1.73%
Ginnie Mae II Pool - CF0670	5.00%	06/20/2052	1.14%
Government National Mortgage Association	6.00%	11/20/2053	0.99%
Government National Mortgage Association	6.00%	04/20/2053	0.88%
View All			

The information contained herein is provided for informational purposes only and does not constitute a solicitation of an offer to buy or sell Fund shares. Common shares of the Fund are only available for purchase and sale at current market price on a stock exchange. There is no assurance that the Fund will achieve its investment objective. The Fund is subject to numerous risks, including investment risks. Shares of closed-end funds often trade at a discount from their net asset value. The Fund is not a complete investment program and you may lose money investing in the Fund. An investment in the Fund may not be appropriate for all investors. Investors should review and consider carefully the Fund's investment objective, risks, charges and expenses.

The premium/discount is calculated as [(market price/NAV)-1].

Links to Morningstar Fact Sheet and CEF Connect: By clicking on the link from this page to the Morningstar fact sheet or CEF Connect, you will leave the Eaton Vance website. Eaton Vance is not responsible for the content of any such third-party website. See "Terms and Conditions" below.

- 5. The following list reflects unaudited securities holdings (excluding derivatives positions). Holdings information may differ if presented as of trade date. Due to rounding, holdings of less than 0.005% may show as 0.00%. Portfolio information subject to change due to active management.
- 6. Percent of total net assets.

Management

Catherine McDermott

Managing Director, Portfolio Manager Joined Eaton Vance 2000

Biography

Catherine McDermott is a Portfolio Manager on the Floating-Rate Loan team. She is responsible for buy and sell decisions, portfolio construction and risk management for the firm's floating-rate loan strategies. Her focus is primarily on the automotive industry in addition to casinos, general industrial, theaters, packaging and consumer products. She joined Eaton Vance in 2000. Morgan Stanley acquired Eaton Vance in March 2021.

Catherine began her career in the investment management industry in 1988. Before joining Eaton Vance, she was a principal at Cypress Tree Investment Management and a vice president of corporate underwriting and research at Financial Security Assurance Inc.

Catherine earned a B.A., summa cum laude, from Boston College.

Education

• B.A. Boston College

Experience

Managed Fund since 2008

Other funds managed

- Floating-Rate Income Trust
- Senior Floating-Rate Trust
- Senior Income Trust
- Short Duration Diversified Income Fund



Andrew Szczurowski, CFA
Managing Director, Co-Head of Mortgage
& Securitized
Joined Eaton Vance 2007

Biography

Andrew Szczurowski is Co-Head of the Mortgage and Securitized investment team and a portfolio manager on Mortgage and Securitized investment team. He joined Eaton Vance in 2007. Morgan Stanley acquired Eaton Vance in March 2021. Previously at Eaton Vance, he was a portfolio manager on Eaton Vance's Global Income team, responsible for buy and sell decisions, portfolio construction, and risk management for the firm's mortgage-backed strategies.

Andrew began his career in the investment industry in 2005. Before joining Eaton Vance, he was affiliated with BNY Mellon. Andrew earned a B.S., cum laude, from the Peter T. Paul College of Business and Economics at the University of New Hampshire. He holds the Chartered Financial Analyst designation and is a member of the CFA Society Boston.

Education

. B.S. University of New Hampshire

Experience

• Managed Fund since 2011

Other funds managed

Short Duration Diversified Income Fund



Kelley Gerrity

Managing Director, Portfolio Manager

Biography

Kelley Gerrity is a portfolio manager on the High Yield team. She is responsible for buy and sell decisions, portfolio construction and risk management for the firm's high yield strategies. She joined Eaton Vance in 2005. Morgan Stanley acquired Eaton Vance in March 2021.

Kelley began her career in the investment management industry in 2000. Before joining Eaton Vance, she was the director of high-yield distressed research at Fieldstone Capital Group. Previously, she was associate director of fixed-income research at Scotia Capital Markets, Inc.

Kelley earned a B.A. from Boston College and a certificate in credit analysis from New York University.

Education

• B.A. Boston College

Experience

• Managed Fund since 2019

Tara O'Brien Executive Director Joined Eaton Vance in 2007

Biography

Tara is an executive director of Morgan Stanley Investment Management and portfolio manager on the mortgage-backed securities (MBS) team. She is responsible for buy and sell decisions, portfolio construction and risk management.

Tara began her career in the investment management industry in 2007 with Eaton Vance. Morgan Stanley acquired Eaton Vance in March 2021.

Tara earned a B.A. from Baldwin Wallace University.

Education

. BA Baldwin Wallace University

Experience

• Managed Fund since 2023

Bo Hunt

Managing Director, Portfolio Manager Joined Eaton Vance in 2016

Biography

Bo Hunt is a portfolio manager at the Fund's sub-adviser, Morgan Stanley Investment Management Ltd., and a member of the High Yield team. He is responsible for buy and sell decisions, portfolio construction, and risk management for the team's European and global high-yield strategies.

Bo began his career in the investment industry in 2002. He joined Eaton Vance in 2016. Morgan Stanley acquired Eaton Vance in March 2021. Previously, he was a credit analyst at Fidelity International in London and a distressed debt analyst at Bank of America Merrill Lynch.

Bo earned a B.S. in economics from the Wharton School at the University of Pennsylvania.

Education

• BS Wharton School at the University of Pennsylvania

Experience

• Managed Fund since 2024

Literature

Literature

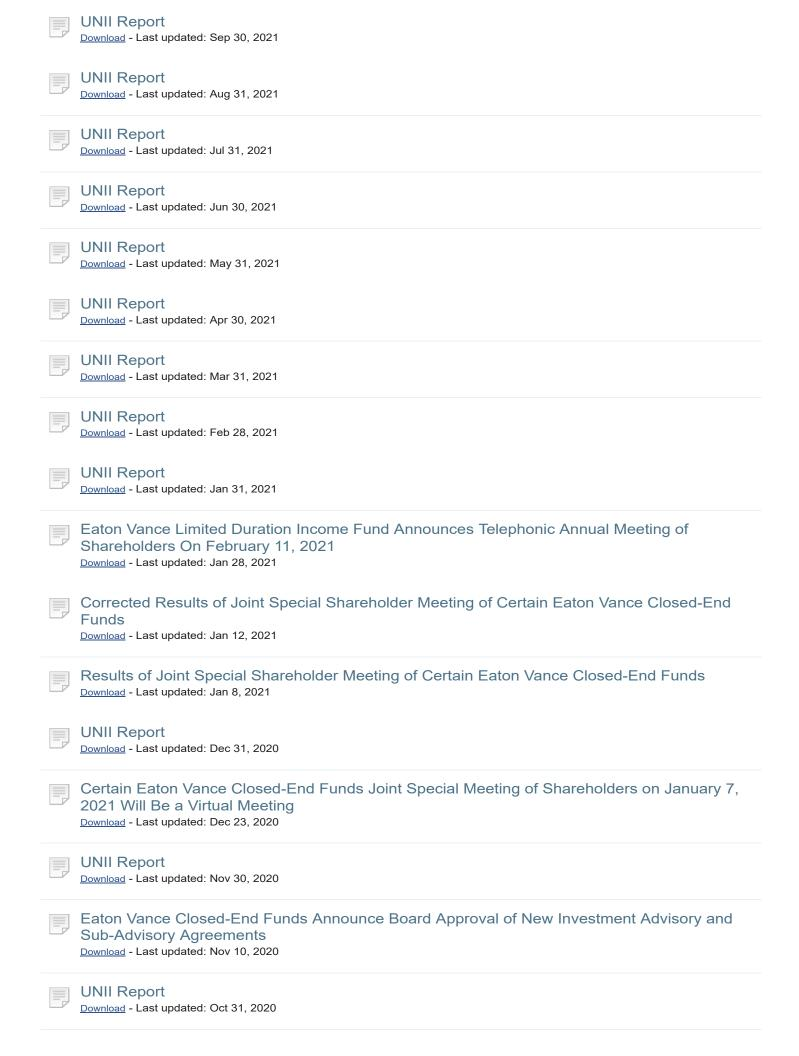


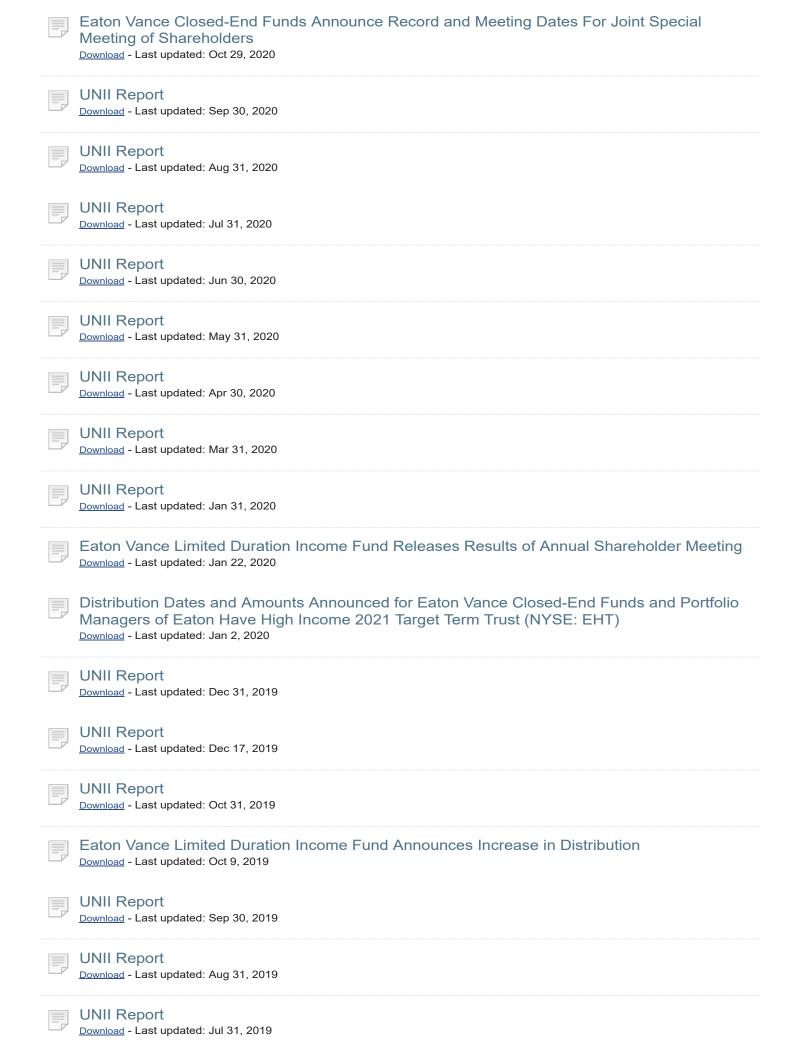
Fact Sheet

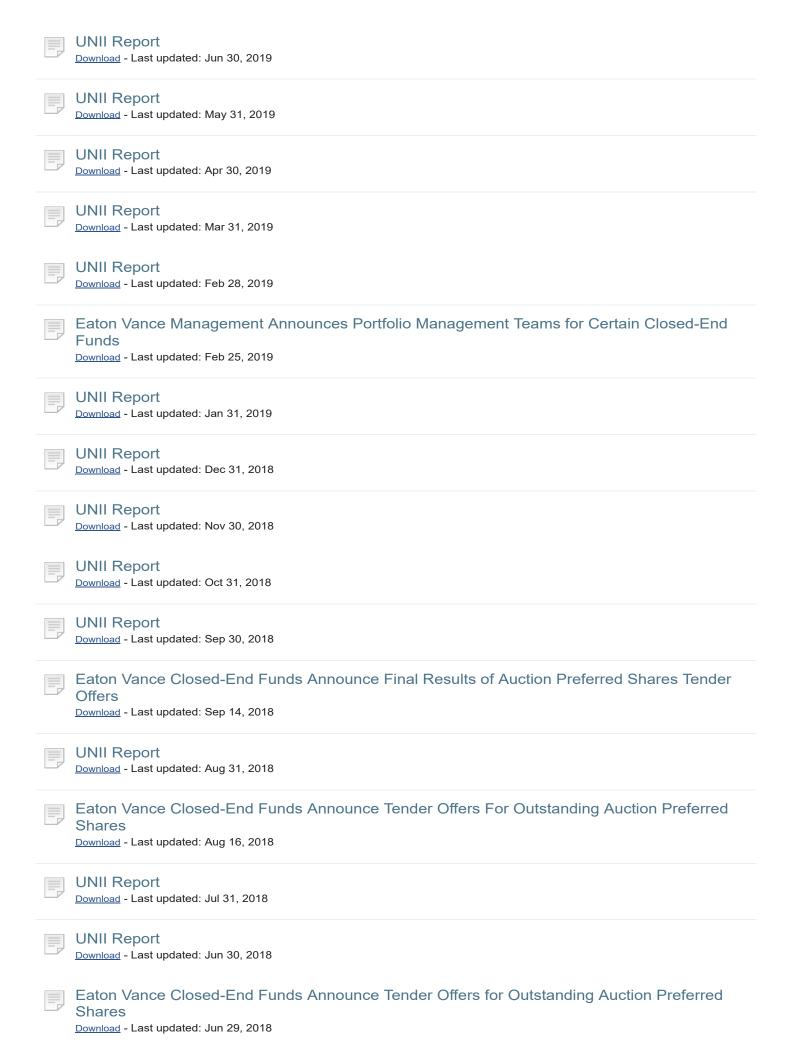
Download - Last updated: Dec 31, 2023

Report of Organizational Actions Affecting Basis of Securities Download - Last updated: May 5, 2021
Report of Organizational Actions Affecting Basis of Securities Download - Last updated: Jan 20, 2021
Annual Report Download - Last updated: Mar 31, 2023
Q1 Holdings Download - Last updated: Jun 30, 2023
Q3 Holdings Download - Last updated: Dec 31, 2023
Holdings - Form N-PORT Download
Return of Capital Distributions Demystified Download - Last updated: Mar 7, 2024
Information Concerning APS Auctions and Dividend Rates Download - Last updated: Apr 25, 2024
Auction Preferred Shares Market Update Download - Last updated: Jun 1, 2023
Eaton Vance Announces Upcoming Retirement of Payson F. Swaffield Download - Last updated: Apr 30, 2020
Eric A. Stein to Join Portfolio Management Team of Eaton Vance Limited Duration Income Fund and Eaton Vance Short Duration Diversified Income Fund Download - Last updated: Nov 27, 2012
Trustees of Eaton Vance Limited Duration Income Fund Approve Change in Investment Policies Download - Last updated: Mar 17, 2011
Distribution Dates and Amounts Announced for Eaton Vance Closed-End Funds Download - Last updated: Apr 1, 2024
UNII Report Download - Last updated: Mar 31, 2024
Distribution Dates and Amounts Announced for Eaton Vance Closed-End Funds Download - Last updated: Mar 1, 2024
Distribution Dates and Amounts Announced for Eaton Vance Closed-End Funds Download - Last updated: Feb 1, 2024
Distribution Dates and Amounts Announced for Eaton Vance Closed-End Funds Download - Last updated: Jan 2, 2024
Distribution Dates and Amounts Announced for Eaton Vance Closed-End Funds <u>Download</u> - Last updated: Dec 1, 2023

Distribution Dates and Amounts Announced for Eaton Vance Closed-End Funds Download - Last updated: Nov 1, 2023
Distribution Dates and Amounts Announced for Eaton Vance Closed-End Funds Download - Last updated: Oct 2, 2023
Distribution Dates and Amounts Announced for Eaton Vance Closed-End Funds Download - Last updated: Sep 1, 2023
Distribution Dates and Amounts Announced for Eaton Vance Closed-End Funds Download - Last updated: Aug 1, 2023
Distribution Dates and Amounts Announced for Eaton Vance Closed-End Funds Download - Last updated: Jul 3, 2023
Distribution Dates and Amounts Announced for Eaton Vance Closed-End Funds Download - Last updated: Jun 1, 2023
Distribution Dates and Amounts Announced for Eaton Vance Closed-End Funds Download - Last updated: May 1, 2023
Distribution Dates and Amounts Announced for Eaton Vance Closed-End Funds Download - Last updated: Apr 3, 2023
Distribution Dates and Amounts Announced for Eaton Vance Closed-End Funds Download - Last updated: Mar 1, 2023
Distribution Dates and Amounts Announced for Eaton Vance Closed-End Funds Download - Last updated: Jan 3, 2023
Distribution Dates and Amounts Announced for Eaton Vance Closed-End Funds Download - Last updated: Dec 1, 2022
Distribution Dates and Amounts Announced for Eaton Vance Closed-End Funds Download - Last updated: Nov 1, 2022
Distribution Dates and Amounts Announced for Eaton Vance Closed-End Funds Download - Last updated: Oct 3, 2022
Distribution Dates and Amounts Announced for Eaton Vance Closed-End Funds Download - Last updated: Sep 1, 2022
Distribution Dates and Amounts Announced for Eaton Vance Closed-End Funds Download - Last updated: Aug 1, 2022
Distribution Dates and Amounts Announced for Eaton Vance Closed-End Funds Download - Last updated: Jul 1, 2022
Distribution Dates and Amounts Announced for Eaton Vance Closed-End Funds Download - Last updated: Jun 1, 2022
Distribution Dates and Amounts Announced for Eaton Vance Closed-End Funds Download - Last updated: May 2, 2022







UNII Report Download - Last updated: Apr 30, 2018
UNII Report Download - Last updated: Mar 31, 2018
UNII Report Download - Last updated: Feb 28, 2018
UNII Report Download - Last updated: Jan 31, 2018
Closed-End Fund Earnings Undistributed Net Income Information Download - Last updated: Dec 31, 2017
Closed-End Fund Earnings Undistributed Net Income Information Download - Last updated: Nov 30, 2017
Closed-End Fund Earnings Undistributed Net Income Information Download - Last updated: Oct 31, 2017
Closed-End Fund Earnings Undistributed Net Income Information Download - Last updated: Sep 30, 2017
Closed-End Fund Earnings Undistributed Net Income Information Download - Last updated: Aug 31, 2017
Closed-End Fund Earnings Undistributed Net Income Information Download - Last updated: Jul 31, 2017
Closed-End Fund Earnings Undistributed Net Income Information Download - Last updated: Jun 30, 2017
Closed-End Fund Earnings Undistributed Net Income Information Download - Last updated: May 31, 2017
Distribution Dates and Amounts Announced for Eaton Vance Closed-End Funds Download - Last updated: May 1, 2017
Closed-End Fund Earnings Undistributed Net Income Information Download - Last updated: Apr 30, 2017
Distribution Dates and Amounts Announced for Eaton Vance Closed-End Funds Download - Last updated: Apr 3, 2017
Closed-End Fund Earnings Undistributed Net Income Information Download - Last updated: Mar 31, 2017
Closed-End Fund Earnings Undistributed Net Income Information Download - Last updated: Feb 28, 2017
Closed-End Fund Earnings Undistributed Net Income Information Download - Last updated: Jan 31, 2017

Closed-End Fund Earnings Undistributed Net Income Information Download - Last updated: Dec 31, 2016
Closed-End Fund Earnings Undistributed Net Income Information Download - Last updated: Nov 30, 2016
Closed-End Fund Earnings Undistributed Net Income Information Download - Last updated: Oct 31, 2016
Closed-End Fund Earnings Undistributed Net Income Information Download - Last updated: Sep 30, 2016
Closed-End Fund Earnings Undistributed Net Income Information <u>Download</u> - Last updated: Aug 31, 2016
Closed-End Fund Earnings Undistributed Net Income Information Download - Last updated: Jul 31, 2016
Closed-End Fund Earnings Undistributed Net Income Information Download - Last updated: Jun 30, 2016
Closed-End Fund Earnings Undistributed Net Income Information <u>Download</u> - Last updated: May 31, 2016
Closed-End Fund Earnings Undistributed Net Income Information Download - Last updated: Apr 30, 2016
Closed-End Fund Earnings Undistributed Net Income Information <u>Download</u> - Last updated: Mar 31, 2016
Closed-End Fund Earnings Undistributed Net Income Information Download - Last updated: Feb 29, 2016
Closed-End Fund Earnings Undistributed Net Income Information Download - Last updated: Dec 31, 2015
Closed-End Fund Earnings Undistributed Net Income Information Download - Last updated: Oct 31, 2015
Eaton Vance Closed-End Funds Adopt Share Repurchase Programs Download - Last updated: Nov 15, 2013
Moody's Downgrades Download - Last updated: Jul 17, 2012
Eaton Vance Limited Duration Income Fund and Eaton Vance Short Duration Diversified Income Fund Approve Change in Investment Policies Download - Last updated: May 20, 2011
Section 16 Filings - www.sec.gov Download - Last updated: Jun 30, 2011
Semi-Annual Report Download - Last updated: Sep 30, 2023











HEADQUARTERS

One Post Office Square Boston, MA 02110

Investments

Eaton Vance Funds

Parametric Funds

Calvert Funds

Separately Managed Accounts

Closed-End Funds and Term Trusts

<u>Insights</u>

Advisory Blog

The BEAT

Market Update Events

The Advisor Institute

Taxes & Tools

Investment Tax Center

Tax Information

Investment Tax Calculator

Laddered Investing Interest Rate

Scenario Tool

Concentrated Stock Position

<u>Calculator</u>

Tax-Equivalent Yield Calculator

Resources

Forms & E-Delivery

Mutual Funds & Abandoned

<u>Property</u>

DST Vision

Active Advisor

Corporate Filings

Annual Reports

Press Releases

Diversity and Inclusion

Eaton Vance is part of Morgan Stanley Investment Management, the asset management division of Morgan Stanley.

윰 This image indicates content designed specifically for Financial Advisors / Investment Professionals. This material is not to be used with the public.

NOT FDIC INSURED | OFFER NO BANK GUARANTEE | MAY LOSE VALUE | NOT INSURED BY ANY FEDERAL GOVERNMENT AGENCY | NOT A DEPOSIT

Eaton Vance does not provide tax or legal advice. Prospective investors should consult with a tax or legal advisor before making any investment decision.

The information on this Web page is for U.S. residents only and does not constitute an offer to sell, or a solicitation of an offer to purchase, securities in any jurisdiction to any person to whom it is not lawful to make such an offer.

© Eaton Vance Management. All rights reserved.

Publication details: Friday, April 26, 2024 12:51 AM

Page ID: EVV - https://www.eatonvance.com/limited-duration-income-fund-evv.php